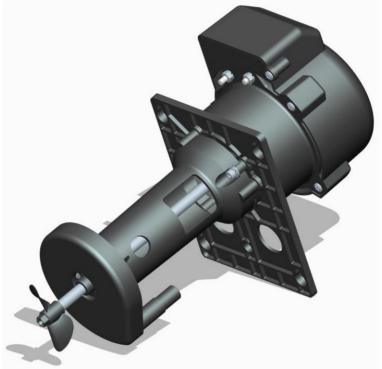




# SPC51 Semi-Submersible Column Pump



## **Principal Applications**

Designed for continuous operation in, chillers, coolers, vending and general water applications

## **Pipes, Fittings and Mounting Plates**

SPC pumps are fitted to python systems to provide the optimum cooling rate for soft drinks, beers and wines

Braided hose or brewery tubing complete with fittings available to order

Alternative mounting plates in stainless steel available to order

#### **Wetted Materials**

PP or stainless steel mounting plate Glass filled ABS Column & Pump Body with PP Impellers, Stainless steel shaft & Nylon Agitator

#### **Features**

## **SPC51 Voltage**

110V or 230V 50/60Hz versions

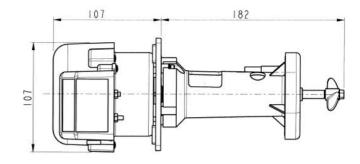


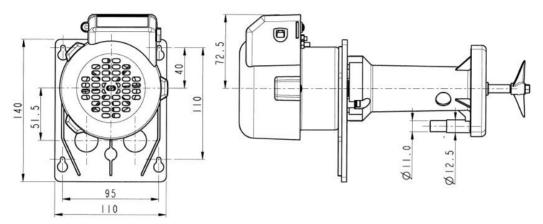


### Installation

Drawings not to scale Dimensions in millimetres SPC51

Supplied with 0.5 m bare lead Customer options available

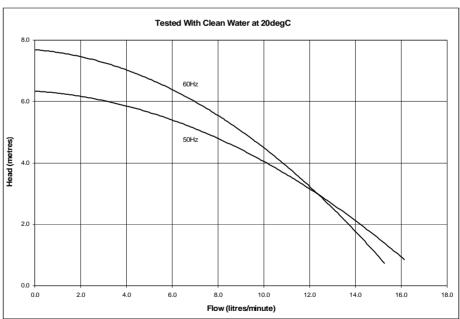




**Specification** 

Opcomoat					I valve head I ()utnut nort (mm) I range I specific I outnut I				
Model	Overall height (mm)	Overall length (mm)	Weight (kg)	Run-out flow rate (I/min)	valve head	Output port (mm)	range	specific	output
SPC51	107	289	2.0	50Hz 16.1	6.4	Plain 11/12.5	-20 to	1 2	30
35 631	107	209	2.0	60Hz 15.3	7.7	combined	+85	1.2	30

<sup>\*</sup>Assuming maximum viscosity of 30cp. Refer to Totton Pumps for higher viscosities and specific gravities Performance



NOTE: These pumps are designed for use with clean fluids. Solids will cause jamming. Abrasives will reduce pump life & invalidate the warranty. SPC pumps are self-priming. The company reserves the right to change specifications

**Totton Pumps Ltd.** 

Tel: +44 (0)23 8066 6685 Email: <u>info@totton-pumps.com</u> Fax: +44 (0)23 8066 6880 Web: totton-pumps.co.uk